

# COOLEDGE LIGHT QUALITY METRICS SKYSPAN/SKYLINE: SUSPENDED + SURFACE MOUNT - 2200K

# NOTES ABOUT LIGHT QUALITY METRICS DATA:

- Values shown are TYPICAL actual performance of individual units may vary
- The data presented has been generated in accordance with LM-79-08
- A complete summary of LM-79-08 data is provided for a nominal 1'x1' (300mm x 300mm) area assuming the High Flux option for SkySpan/SkyLine - Suspendend and Surface Mount; however, spectral and color rendering data is applicable to models of the same CCT at all flux levels including:
  - Spectral Power Distribution (SPD)
  - Nominal CCT
  - Chromaticity
  - $-R_f$  and  $R_g$  (TM-30-15)
  - CRI (R<sub>3</sub>) and R-values
  - D

# **SELECTED DEFINITIONS**

- Candlepower: As presented in this document it is the same as "candela" the SI unit of measurement for light intensity.
- CRI (R<sub>a</sub>): The general Color Rendering Index based on 8 CIE reference pastel color samples.
- $\mathbf{D}_{uv}$ : The American National Standards Institute (ANSI) references  $D_{uv}$ , a metric based on the CIE 1976 color space that quantifies the distance between the chromaticity of a given light source and a blackbody radiator of equal CCT. A negative  $D_{uv}$  indicates that the source is "below" the Planckian locus (blackbody curve), potentially having a red/blue tint, whereas a positive  $D_{uv}$  indicates that the source is "above" the curve, potentially exhibiting a green tint.
- Nominal CCT Quadrangles: ANSI has defined acceptable chromaticity quadrangles for LED binning in relation to the blackbody curve within CIE color space. The data presented shows the typical chromaticity coordinate within the relevant quadrangle.
- R-value (R<sub>i</sub>): The R-value is a mathematical calculation measuring how similar a light source renders a particular color compared to a reference blackbody source of the same CCT. R-values are not absolute and therefore cannot be used as a specific measurement of color rendering. For example, a 2700K source may have a lower R9 value than a 5700K source, however, in absolute terms the 2700K source will render saturated red much better than the 5700K source because of the relative abundance of red in the spectral power distribution (SPD) for the 2700K source in comparison.
- R1-R15: The data presented include the special CRI set of CIE 14 samples and the Japanese Industrial Standard (JIS) for R15.
- R<sub>f</sub>: The IESNA TM-30-15 technical memorandum for measuring color rendering defines a "fidelity" index, R<sub>f</sub>, that is similar to CRI and quantifies the average difference in appearance between the test source and a reference source based on 99 reference colors.
- $R_g$ : The IESNA TM-30-15 technical memorandum for measuring color rendering defines a "gamut" index,  $R_g$ , that quantifies the average difference in color saturation between the test source and a reference source based on 99 reference colors.

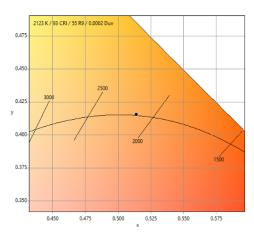
# LIGHTING PROPERTIES: TYPICAL PERFORMANCE TEST CONDITIONS

Temp (°C)	DC Voltage (V)	DC Current (A)	Input Power (W)
25.0	54	0.104	5.6

# COLOR RENDERING INDEX DETAILS

INDEX DETAILS				
Refernce	Value			
R1	93			
R2	98			
R3	98			
R4	93			
R5	94			
R6	97			
R7	89			
R8	78			
R9	55			
R10	95			
R11	97			
R12	92			
R13	95			
R14	99			
R15	87			

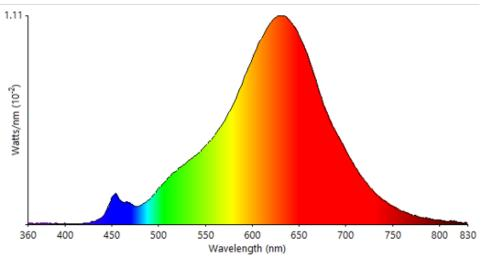
### NOMINAL CCT QUADRANGLES



#### **CHROMATICITY COORDINATES**

Chromaticity (x)	0.5140
Chromaticity (y)	0.4154
Chromaticity (u)	0.2955
Chromaticity (v)	0.3583
Chromaticity (u')	0.2955
Chromaticity (v')	0.5374
Duv	0.0002

#### SPECTRAL POWER DISTRIBUTION (SPD)



Testing was performed in accordance with LM-79-08.

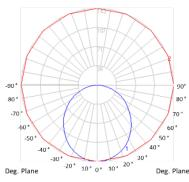
#### SUMMARY OF RESULTS

Total Lumen Output	395 Lumens
Luminaire Efficacy	71 lm/W
Maximum Candela	142.8 Candela
CCT	2123 K
CRI	93
R9	55
TM-30 R <sub>f</sub>	92
$TM-30~R_g$	98

# INTENSITY (CANDLEPOWER) SUMMARY

(CANDLET OWER) SOMMARY				
Angle	Mean CP	Lumens		
0	100%	100%		
5	99%			
10	98%	98%		
15	95%			
20	92%	90%		
25	87%			
30	82%	78%		
35	76%			
40	70%	63%		
45	63%			
50	56%	45%		
55	48%			
60	42%	28%		
65	34%			
70	26%	13%		
75	19%			
80	12%	3%		
85	5%			
90	0%			

### **POLAR GRAPH**



Cooledge Lighting Inc. 110-13551 Commerce Parkway Richmond, BC V6V 2L1 Canada O +1604 273 2665 F +1604 273 2660 T +1844 455 4448 W cooledgelighting.com Cooledge Lighting reserves the right to change materials or modify the design of its product without notification as part of the company's continuing product improvement program.